

4184 E. Conant st., Long Beach, CA 90808 Tel. 800-500-3519 Fax. 310-900-1066 www.turboairinc.com

Project :	
Model #:	
Item #:	Qty:
Available W/H :	
Approval:	

Manual Control Griddle

Model: TAMG-24



___ FEATURES & BENEFITS =__

- Stainless steel front, sides and 4" front top ledge
- 4" backsplash with tapered side splashes
- One 22,000 BTU/hr U shaped aluminized burner for every 12" of griddle width
- Ergonomically designed heat resistant PPS (Poly Phenylene Sulfide) On-Off knob
- ¾" polished steel griddle plate

- 2" stainless steel legs included
- Adjustable standing pilot for each burner
- High efficiency griddle will provide faster cooking and recovery but use less gas
- ¾" rear gas connection and gas pressure regulator











Model	Control	#of Burners	Total BTUs	Plate Depth	Crated Weight (lbs.)	W x D x H (inches)
TAMG-24	Manual	2	44,000	22	220	24 x 301/2 x 121/2

Manual Control Griddle

Model: TAMG-24

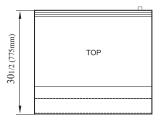
DATA				
Gas Type	NAT/LP Convertible			
Gas Connection	3/4"			
Regulator	3/4"			
Gas Pressure	NAT : 5W.C" / LPG : 10W.C"			
BTU	44,000			
SHIPPING DATA				
Class	85			
Length (in.)	24 (610mm)			
Depth (in.) *	301/2 (775mm)			
Height (in.)†	121/2 (317mm)			
Shipping Weight (lbs.)	220			

Design and specifications subject to change without notice.

Actual shipping weight may differ due to extra packing materials for product protection.

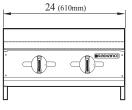
■ WARRANTY: 1 Year Labor and Parts Warranty

PLAN VIEW

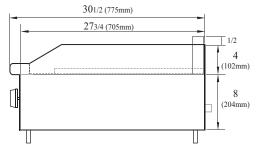


TOP VIEW

(unit: inch)



FRONT VIEW



SIDE VIEW

Ver.201601













IIIRapiance





^{*} Depth does not include 3/4" for rear gas connection.

[†] Height does not include 2" for leg height.